

Financial Stability Report 2024:1

Chart Appendix

29 May 2024

Contents

Household and corporate sector	3
Chart A.1. Households' consumption expenditure	3
Chart A.2. Proportion of tenant-owner housing associations in each group based on debt per square metre	3
Chart A.3. Average savings broken down by loan size	4
The Swedish financial system	5
Chart A.4. Investment assets of life insurance and occupational pension companies by type of insurance	5
Chart A.5. Cash and cash equivalents in corporate bond funds	5
Chart A.6. OWD ratios for FMIs	6

Household and corporate sector

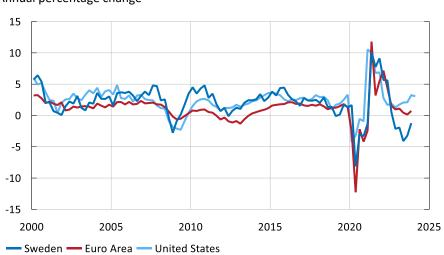


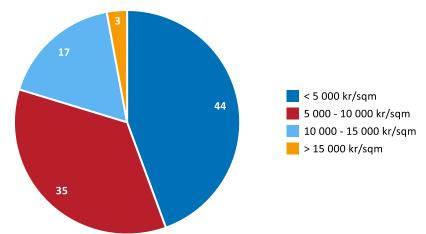
Chart A.1. Households' consumption expenditure

Annual percentage change

Sources: Eurostat, Statistics Sweden and U.S. Bureau of Labor Statistics.

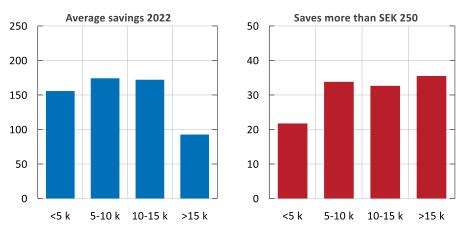
Chart A.2. Proportion of tenant-owner housing associations in each group based on debt per square metre

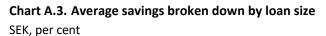
Per cent



Note. Refers to associations in which a sale took place between 2018 and 2022. The total number of organisations in the sample is 22,475.

Sources: Booli Pro and the Riksbank (KRITA).






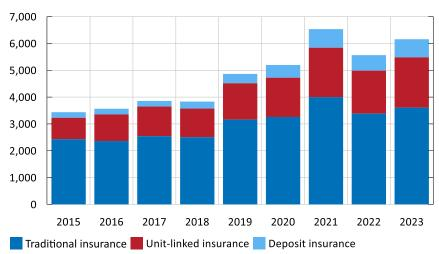
Note. Savings above SEK 250 refer to SEK 250 per square metre per year. Sources: Booli Pro and the Riksbank (KRITA).

4

The Swedish financial system



SEK billion



Source: Insurance Sweden.

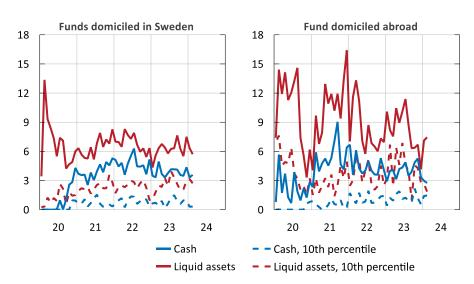


Chart A.5. Cash and cash equivalents in corporate bond funds SEK billion

Note. "Cash" and "Liquid assets" are median values. "Liquid assets" include covered bonds, government bonds, commercial paper, units in money market funds and cash. The funds are funds that have invested in Swedish corporate bonds to 50 per cent.

Source: Morningstar.

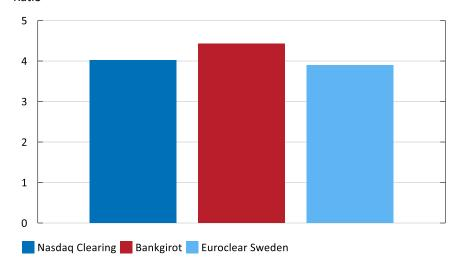


Chart A.6. OWD ratios for FMIs Ratio

Note. The Orderly Wind Down (OWD) ratios correspond to the economic position of FMIs on 31 December 2023. The OWD ratio is calculated as the ratio between an FMI's net liquid assets and average half-year expenses (operating expenses including interest) for the last three years. An OWD ratio of 1 means that operations can continue for 6 months without income.

Sources: Bankgirot, Euroclear Sweden and Nasdaq Clearing.